

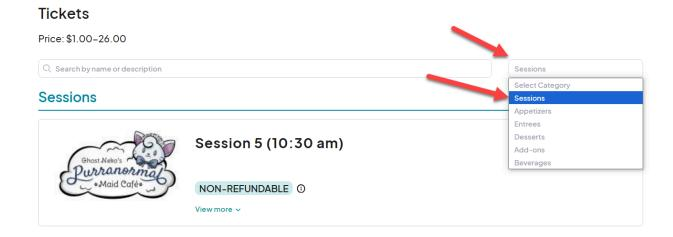
This document goes through the process of how to order tickets for the Purranormal Maid Café 2024 on Eventeny.

Step 1: Select Your Session

On the event page, browse through all available sessions and add-ons. Scroll down to the ticket section to choose your session.

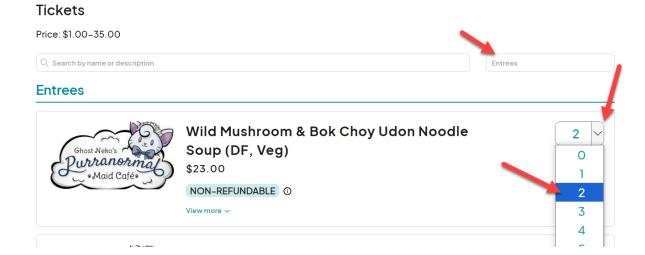
Tip: Use the "Category" filter to sort items by category.

Important: Only select one session per transaction. You can purchase multiple tickets for the same session but do not select *different* sessions within a single transaction.



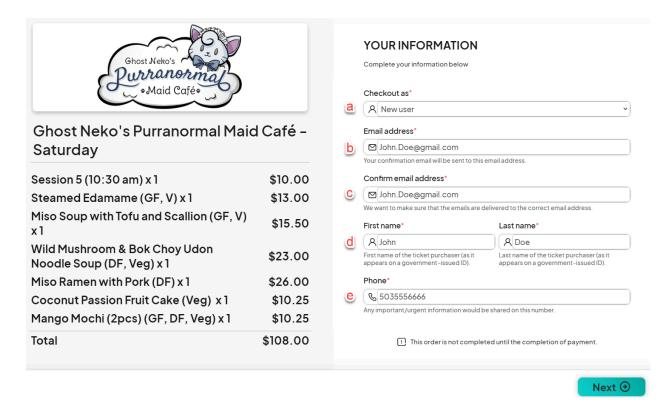
Step 2: Choose Add-Ons

1. Once sessions are selected, customize your package by selecting any desired add-ons.



Step 3: Checkout (Your Information)

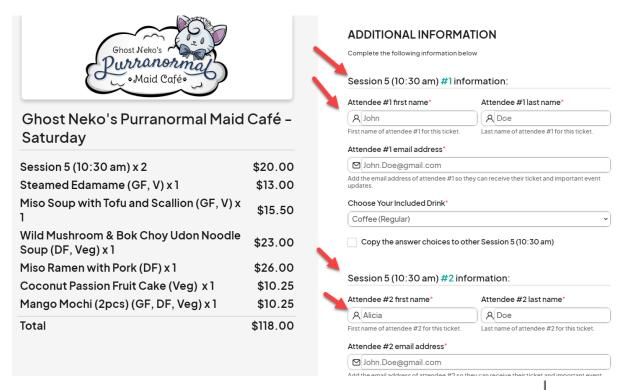
- 1) Click "Go to Checkout."
- 2) Enter your information as a new user:
 - a) Email address (and confirm it)
 - b) First and last name
 - c) Phone number
 - d) Create a password

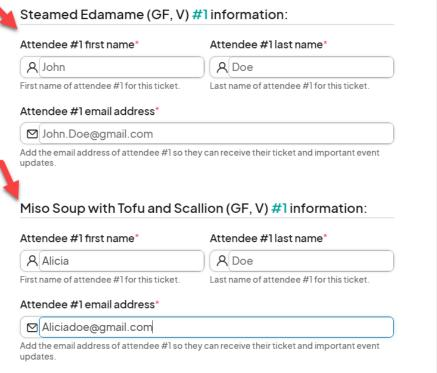


Reminder: Please do not purchase different sessions (For example: Session 1 and Session 4) in one transaction, as this will affect food assignments.

Step 4: Checkout (Additional Information)

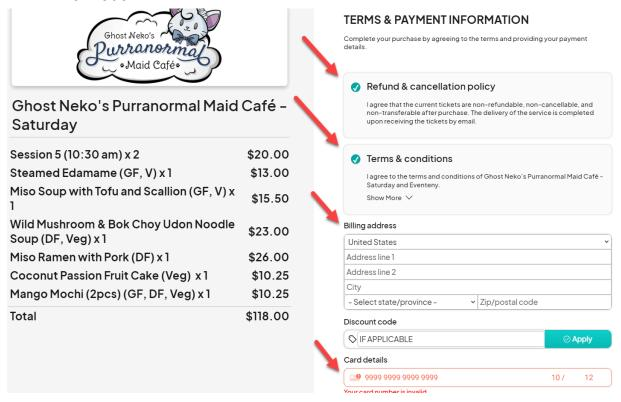
- 1. Provide additional information by assigning food orders to the members of your group.
- For each item, enter the attendee's first and last name, as well as their email address.





Step 5: Add your payment details

- 1. Review the Refund & Cancellation Policy and Terms & Conditions.
- 2. Enter your billing address, discount code (if applicable), and payment information.



Step 6: Complete your purchase

If you have questions, please contact us at maid.cafe@kumoricon.org